

Kindergarten Packet Answer Key

Two Extra Blends



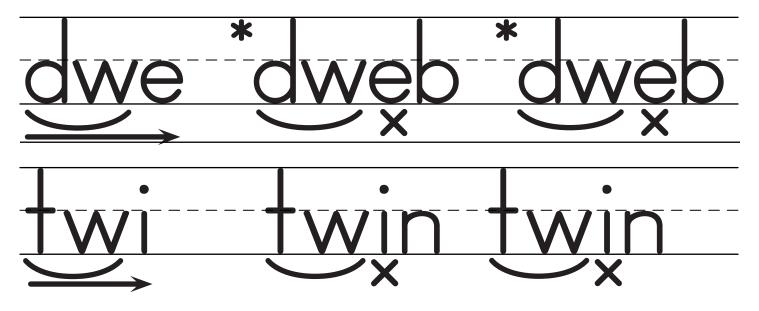
www.readinghorizons.com

Name ____

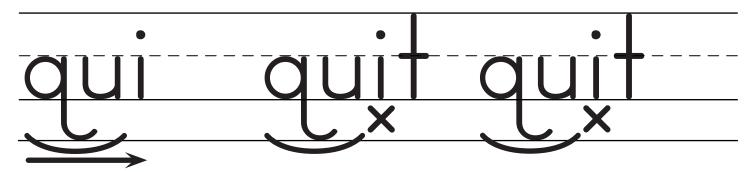
There are two extra Blends: tw and dw. Qu is marked like a Blend: qu. They do not contain an *I*, *r*, or *s*, but they do begin words.

Lesson 46: Two Extra Blends

Read each slide and word. Write each word one time. Mark each Blend with an arc and each word with an *x* under the vowel. Then read each word again.



Remember, even though *qu* is not a Blend, we arc it like a Blend to keep the *q* and *u* together.





Name	


There are two extra Blends: tw and dw. Qu sounds like the extra Blends and is marked like a Blend: gu.

Lesson 22: Two Extra Blends

Unscramble the following words. Use the clues below each word. Then write and read each word, and circle the Blend.



Write a sentence, using one of the words above. Then read the sentence.



Comprehension Questions

	Questions/Answer	Answered Correctly	Question Type
1	In the story, Jan and Nan are twins. Which picture shows twins? a. b. for the story of the stor		Vocabulary
2	Which picture shows Jan skipping? (a) b. c. (c.)		Vocabulary
3	Which picture shows Nan twisting? a. b. c. c.		Vocabulary
Total			/3

Reading Horizons Discovery[®] Spelling Lesson Week 6 Cloze Passage 1

Name Date

Based on the Reading Horizons Discovery® Little Book "The Twins"

Nan and Fran are twins.

One day, a big wind sent Nan's hat up in a tree.

It was stuck on a twig. "I have a <u>plan</u>," said Fran.

"I can <u>step</u> on this stump and twist the <u>twig</u> to get the hat."





Reading Horizons Discovery[®] Spelling Lesson Week 6 Cloze Passage 1 Two Extra Blends and Review of all Blends

Fran plan step

 $\underbrace{\mathsf{twig}}_{\mathsf{x}}$ $\underbrace{\mathsf{twin}}_{\mathsf{x}}$



Discovery Spelling Lesson 6 Sort and Spell 1

Two Exti	Two Extra Blends
DW	TW
4wub*	twist
*dwib	*twust
*dwet	twins
*dwud	*twip
*dwox	twig

