

3rd Grade Packet

Practicing Multisyllabic Words

Name:	



Welcome to the *Reading Horizons Discovery*® Weekly Student Packet! In this packet, you'll find activities that students can do independently along with some activities that require the help of a fluent reader.

Guided Practice Activities

These activities need to be completed with the help of a fluent reader.

Homework Pages

Each Homework Page includes a concise overview of what was covered in that week of instruction. This information can serve as a review for the student and as a synopsis for anyone assisting in the home. This skill review was not designed to be reading practice for the student. Each square in the Tic-Tac-Toe design of the page includes instructions for the student. A fluent reader should be available to assist in reading these instructions if necessary.

Building Words Activities

The student should cut out the accompanying letter cards. A fluent reader should read the Building Words Activity script aloud to the student while the student uses the cards to spell the words. The letter cards include both upper-and lowercase letters. Encourage the student to practice proper capitalization by only using the uppercase letters when necessary.

Independent Practice Activities

These activities are designed to allow the student to complete them independently. In some cases, small portions of the activities below (like instructions) may require minimal involvement by a fluent reader.

Cloze Passages

The student should use the words on the second page of the activity to fill in the blanks on the first page. The passages are designed to include only words that students have learned the necessary skills to read independently.

Building Words Transfer Cards

The Building Words Transfer Card uses words from the Building Words Activity in sentences designed to help students practice reading skills.

Practice Pages

Instructions at the top may need to be read to the student.

Sort and Spell Activities

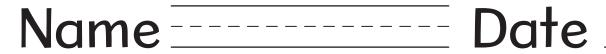
Happy Reading and Spelling!

Sort and Spell activities include three parts: the Word Sort, Fill-in-the-Blank Sentences, and Word Sort Questions. The Word Sort Questions are designed to challenge the student to think critically, so many of these questions will need to be read to the student. The other parts are designed for independent practice.

In the Word Sort, the words can be cut out and moved into the appropriate columns on the sort page. The student could also use the words in the bank as a reference and write the words into the correct columns. The student should use the words from the sort to complete the Fill-in-the-Blank sentences.

The Reading Horizons Team	
For more information, contact your teacher at	

Weekly Spelling Homework



(Form A) Spelling Lesson Week 35: Practicing Multi-Syllabic Words

Spelling Skill: When spelling words with two or more syllables, students should say the word syllable by syllable, spell each syllable one at a time applying the skills they have learned, and then check their spelling.

Example Word		Word Bank Skill Word	-	Most Common Words
loyal × permeate	loyal permeate gymnasium expectation stadium	flower understood diagnosis gravel customer	hospital patio auditorium independence electric	do does don't both group

Spelling Tic Tac Toe

Using words from the word bank above, complete at least 3 squares in a row. Show your work on the back of this page in the corresponding squares (e.g., if you choose to complete the activity in square 1, write your response in the grid on the back of this page in the square with the number 1). Return this page to your teacher.

Spell and prove two skill words from the word bank.	2. Include as many words from the word bank in one sentence as you can.	3. Spell and prove two skill words from the word bank.
4. Write a sentence using at least one MCW and two skill words from the word bank.	5. Spell and prove three skill words from the word bank.	6. Write a word from the word bank. Then draw a picture to illustrate the meaning of the word.
7. Spell and prove two skill words from the word bank.	8. Spell and prove two skill words from the word bank that contain Murmur Diphthongs.	9. Spell and prove two skill words from the word bank.



1.	2.	3.
1 .	2.	5 .
4.	5.	6.
¬·	3.	0.
7.	8.	9.
, .	0.	3.

Review Activities Lesson Week 35

Building Words Review Activity for Spelling Lesson Week 35 Practicing Multi-Syllabic Words

4	>
ш	
0	S
H	
O	

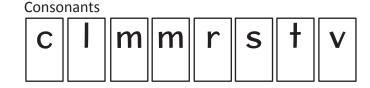
3 (1)

Review Activities Lesson Week 35

Building Words Review Activity for Spelling Lesson Week 35 Practicing Multi-Syllabic Words

42 Sounds Cards (one of the following for each student):

Vowel	S			
a	е	0	u	i



Skill Review

For skill information, see Grade 3 Instructor Cards for Spelling Lesson Week 35.

Building Words

Let's practice spelling multi-syllabic words.

- 1. Say the word *marvelous*. This word ends with the suffix *o-u-s*. Spell the first syllable. Spell /mar/. Spell the second syllable, which has a schwa sound spelled with the letter *e*. Spell /val/. Spell the suffix. Spell /ŭs/. Put the syllables together to spell *marvelous*. The view from the top of the mountain is *marvelous*.
- 2. Say the word *memorial*. This word has the reversed vowels *i-a*. Spell the first syllable. Spell /mem/. Spell the second syllable. Spell /or/. Spell the third syllable. Spell /e/. Spell the last syllable, which has a schwa sound spelled with the letter a. Spell /əl/. Put the syllables together to spell *memorial*. The students participated in the *memorial* service.
- 3. Say the word *recital*. This word contains a Rainbow *S*. Spell the first syllable. Spell **/rē/**. Spell the second syllable. Spell **/si/**. Spell the last syllable, which contains a schwa vowel sound spelled with the letter *a*. Spell **/təl/**. Put the syllables together to spell *recital*. We all performed at the piano *recital*.
- 4. Say the word *customer*. Spell the first syllable. Spell /cust/. Spell the second syllable, which contains a schwa sound spelled with the letter o. Spell /ə/. Spell the last syllable. Spell /mer/. Put the syllables together to spell *customer*. The employee helped the *customer* find the right product.
- 5. Say the word *elastic*. This word has a Blend that splits. Spell the first syllable. Spell /ē/. Spell the second syllable. Spell /lăs/. Spell the last syllable. Spell /tĭk/. Put the syllables together to spell *elastic*. My favorite pajama pants have *elastic* at the top.

Beat the Clock

Ask students to use the Sounds Cards from this lesson to form as many words as they can in a specific amount of time (1-5 minutes depending on the needs of your students).

Bonus Activity

Have students write, in one column, as many words as they can that have three syllables. In a second column, have them write as many words as they can that have four syllables.


Transfer

Have students read the words and the sentence from Building Words Transfer Card Lesson Week 35. Check for accuracy and automaticity.

Reading Horizons Discovery® Spelling Lesson Week 35 Cloze Passage

Name	 LIMTP

Have you ever wanted to	to a large
to watch a? If it is	, there will be cows,
horses, cowboys, and cowgirls. The ex	cited will pay
close to the action as th	e performers try to
getting hurt. Riding a bucking	and roping steers can be
dangerous, after all. Even a	rider might
an injury.	





Reading Horizons Discovery® Spelling Lesson Week 35 Cloze Passage Practicing Mutli-Syllabic Words

attention audience authentic avoid

bronco champion receive

rodeo stadium travel



Building Words Transfer Card 1 Spelling Lesson Week 35

Words:

customer elastic recital memorial marvelous

They hosted a marvelous recital at the memorial.

Sentence:

Name	 This review exercise provides practice proving
	and reading words with

Lesson 99: Practicing with Multi-Syllabic Words

more than one syllable.

Use all of the decoding skills to prove these longer words! Then read each word.

independence understand superintendent pharmacy prescription vacation employment explanation instruction ingredient

Using the words from the list above, unscramble the word at the end of each sentence to complete the definition.

 A place to get prescriptions 	ampyarch
2. A single thing in a recipe	tingdreien
3. To explain something	lenpanaitox



Copyright © 2018 by Reading Horizons

Reading Horizons Discovery® Spelling Lesson Week 35 Sort and Spell 1 Practicing Multi-Syllabic Words

	4 Syllables			
er of Syllables	3 Syllables			
Sort by Number of Syllables	2 Syllables			
	1 Syllable			




Reading Horizons Discovery $^{\otimes}$ Spelling Lesson Week 35 Sort and Spell 1

Word Bank

day	bubbles	cookies
accident	communicate	society
violin	maneuver	umbrella
solution	geometric	smooth
knee	bird	independent
juice	copy	rainbow
party	conversation	





Reading Horizons Discovery® Spelling Lesson Week 35 Sort and Spell 1 Sentences

NI	
Name	 Date

Using the words in the Word Sort, fill in the blanks to complete the sentences below.

1. I drained the pulp so that the orange is very	,
2. We ate the that the math students had cut into shapes.	
3. It will be a rainy, so you should take your	
4. I had a good with him when we spoke at the birthday	
5. She saw the in the sky when a flew past her.	
6. He is becoming more by finding a to the problem on his own.	
7. The child giggled when the landed on her	
8. I think that a musical instrument like a can feelings.	
9. Our whole can work together to prevent this kind of	
10. My team wants to the they saw you team make.	r



Copyright © 2018 by Reading Horizons

Reading Horizons Discovery® Spelling Lesson Week 35 Sort and Spell 2 Practicing Multi-Syllabic Words

	Sounds for <i>IE/EI</i>			
y Skill	Sounds for EA			
Sort by Skill	Reversed Vowels			
	Sounds of EU/EW			




Reading Horizons Discovery® Spelling Lesson Week 35 Sort and Spell 2

Word Bank

maneuver	gradual	pleasant
audience	pharmaceutical	therapeutic
podium	feather	believe
ingredient	streusel	radiate
patio	redson	theater
science	diesel	euphoric
meteor	heavy	





Reading Horizons Discovery® Spelling Lesson Week 35 Sort and Spell 2 Sentences

-		
Name	 Data	
name .	Duie	

Using the words in the Word Sort, fill in the blanks to complete the sentences below.

1. The speaker had to was in the center of th	e stage.	that
2. They can drive the true	ck that usestes.	_ fuel to haul the
3. We sat outside on the con	and enjoye versation.	ed some
4. The soft goose fall	from the pillow meto the ground.	ade a
5. At the that was going to crash	, they saw a film about a hun into the planet.	ıge
6. For what topping on the pie?	did you decide to put a	
7. In c	lass, the teacher explained ho from an object.	w heat will
8. The the team won!	in the arena made a	cheer when
-	that exercise can batment.	e a good form of
10. What is the main the doctor prescribed		product that



Reading Horizons Discovery® Spelling Lesson Week 35 Sort and Spell 2 Word Sort Questions

	 _
Name	 Data
name	Duie

Using the words in the Word Sort, answer the questions below.

1. Which word means <i>slow</i> ?
2. How many words have the long <i>i</i> vowel sound?
3. How many words with reversed vowels are verbs?
4. How many words have four syllables?
5. How many words have five syllables?

