

3rd Grade Packet

Letter Combinations That Split

Name:	 	 	



Welcome to the *Reading Horizons Discovery*® Weekly Student Packet! In this packet, you'll find activities that students can do independently along with some activities that require the help of a fluent reader.

Guided Practice Activities

These activities need to be completed with the help of a fluent reader.

Homework Pages

Each Homework Page includes a concise overview of what was covered in that week of instruction. This information can serve as a review for the student and as a synopsis for anyone assisting in the home. This skill review was not designed to be reading practice for the student. Each square in the Tic-Tac-Toe design of the page includes instructions for the student. A fluent reader should be available to assist in reading these instructions if necessary.

Building Words Activities

The student should cut out the accompanying letter cards. A fluent reader should read the Building Words Activity script aloud to the student while the student uses the cards to spell the words. The letter cards include both upper-and lowercase letters. Encourage the student to practice proper capitalization by only using the uppercase letters when necessary.

Independent Practice Activities

These activities are designed to allow the student to complete them independently. In some cases, small portions of the activities below (like instructions) may require minimal involvement by a fluent reader.

Cloze Passages

The student should use the words on the second page of the activity to fill in the blanks on the first page. The passages are designed to include only words that students have learned the necessary skills to read independently.

Building Words Transfer Cards

The Building Words Transfer Card uses words from the Building Words Activity in sentences designed to help students practice reading skills.

Practice Pages

Instructions at the top may need to be read to the student.

Sort and Spell Activities

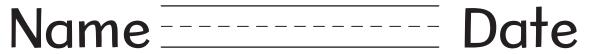
Happy Reading and Spelling!

Sort and Spell activities include three parts: the Word Sort, Fill-in-the-Blank Sentences, and Word Sort Questions. The Word Sort Questions are designed to challenge the student to think critically, so many of these questions will need to be read to the student. The other parts are designed for independent practice.

In the Word Sort, the words can be cut out and moved into the appropriate columns on the sort page. The student could also use the words in the bank as a reference and write the words into the correct columns. The student should use the words from the sort to complete the Fill-in-the-Blank sentences.

The Reading Horizons Team	
For more information, contact your teacher at	

Weekly Spelling Homework



(Form A) Spelling Lesson Week 31: Letter Combinations That Split

Spelling Skill: In some words, a Blend or Digraph may split to become part of two different syllables. The Blends sc, sk, sp, and st can split to be part of two different syllables. Simply spell each syllable one at a time, applying the skills that you have learned. When the Digraph gn splits to be part of two different syllables, its sound changes from /n/ to /g/ and /n/ (e.g., signal). When double ls are in different syllables, a preceding o represents the sound /o, and a preceding a represents the sound /o instead of the vowel sounds heard in the Special Vowel Combinations -oll and -all.

Example Word		Word Bar Skill Wor		Most Common Words
plā√/display fŏ∥ōw	display follow ignore shallow customer	signal plastic allow system jungle	hospital ranger trinket basket yellow	two very through great new

Spelling Tic Tac Toe

Using words from the word bank above, complete at least 3 squares in a row. Show your work on the back of this page in the corresponding squares (e.g., if you choose to complete the activity in square 1, write your response in the grid on the back of this page in the square with the number 1). Return this page to your teacher.

Spell and prove two skill words from the word bank.	Write a word from the word bank. Then draw a picture to illustrate the meaning of the word.	3. Spell and prove two skill words from the word bank.
4. Write a sentence using at least one MCW and two skill words from the word bank.	5. Spell and prove three skill words from the word bank.	6. Spell and prove two words from the word bank that contain a Blend that splits.
7. Spell and prove two skill words from the word bank.	8. Using at least three skill words from the word bank, write a sentence about going to a store.	9. Spell and prove two skill words from the word bank.



1.	2.	3.
1 .	2.	5 .
4.	5.	6.
¬·	3.	0.
7.	8.	9.
, .	0.	3.

Review Activities Lesson Week 31

Building Words Review Activity for Spelling Lesson Week 31 Letter Combinations That Split

O	X
O	S
>	
H	
ш	
4	

4 9 S 0 (1)

Review Activities Lesson Week 31

Building Words Review Activity for Spelling Lesson Week 31 Letter Combinations That Split

42 Sounds Cards (one of the following for each student):

Vowels	Consonants	
a e i y	cdg I I n	prstwh

Skill Review

For skill information, see Grade 3 Instructor Cards for Spelling Lesson Week 31.

Building Words

Let's practice spelling multi-syllabic words that have letter combinations that split.

- 1. Say the word *danger*. What letter combination splits when you pronounce this word? (the Special Vowel Combination *a-n-g*) Correct. Spell the first syllable. Spell /dān/. Spell the second syllable. Spell /jer/. Put the syllables together to spell *danger*. These helmets protect against *danger*.
- 2. Say the word *signal*. What letter combination splits when you pronounce this word? (the Digraph *g-n*) Correct. Spell the first syllable. Spell /sig/. Spell the second syllable. Spell /nəl/. Put the syllables together to spell *signal*. Pay close attention to the traffic *signal*.
- 3. Say the word *plastic*. What letter combination splits when you pronounce this word? (the *s-t* Blend) Correct. Spell the first syllable. Spell **/plas/**. Spell the second syllable. Spell **/tik/**. Put the syllables together to spell *plastic*. The cup is made of *plastic*.
- 4. Say the word *whisper*. What letter combination splits when you pronounce this word? (the *s-p* Blend) Correct. Spell the first syllable. Spell /whis/. Spell the second syllable. Spell /per/. Put the syllables together to spell *whisper*. Many people *whisper* in the library.
- 5. Say the word *gallery*. What letter combination splits when you pronounce this word? (the Special Vowel Combination *a-l-l*) Correct. Spell the first syllable. Spell /găl/. Spell the second syllable. Spell /ler/. Spell the last syllable. Spell /e/. Put the syllables together to spell *gallery*. We can visit the art *gallery*.

Beat the Clock

Ask students to use the Sounds Cards from this lesson to form as many words as they can in a specific amount of time (1-5 minutes depending on the needs of your students).

Bonus Activity

Have students write sentences using words from the lesson.

Transfer

Have students read the words and the sentence from Building Words Transfer Card Lesson Week 31. Check for accuracy and automaticity.

Reading Horizons Discovery® Spelling Lesson Week 31 Cloze Passage

Name	 Date	
MUIIIE	 Duie	_

My little	and I went on a hik	ke thro	ugh the
			g time, so we brought
an old	and a picnic		so that we could stop
along the way for lund	ch. As we walked, we	saw a	strange
mushroom growing in	iside a	log. I	wasn't sure of the
, so I ca	refully picked it up w	ith one	<u> </u>
and my thumb and pla	aced it in our basket.	We sh	owed it to the park
, and sh	ne said it was a harml	ess	

What an adventure!





Reading Horizons Discovery® Spelling Lesson Week 31 Cloze Passage Letter Combinations That Split

colosseum crew drew Europe

few flew jewel

knew museum newspaper



Building Words Transfer Card 1 Spelling Lesson Week 31

Words:

danger signal

plastic

whisper

gallery

Sentence:

The man asked us to whisper in the gallery.

Name	The four Blends that split most often in multi-syllabic words are sc, sk, sp, and st. Often, Special Vowel Combinations will split in multi-syllabic words, and the first vowel sound will change.
Lesson 94: Letter Combina	tions That Split
Read the following sentences. Ci the Blends split. Write and prove thos provided. The first sentence has bee	se words in the spaces n done for you.
 Hey mister! Is that your basket? Please use your whisper voice. We others. 	
3. That was a fantastic dinner! When paper plates?	re do we dispose of the
4. Where is the fire escape at the hos	spital?
Read the sentences below. Circle the Special Vowel Combinations spliwords in the spaces provided.	•
1. There is a lot of fungus growing dow fungus valley 2. Don't tangle the swings, or it will make	
3. Janice twisted her ankle on a rock in	that shallow pond.

4. Did the Tooth Fairy sprinkle fairy dust on my pillow?



Copyright © 2018 by Reading Horizons

Reading Horizons Discovery® Spelling Lesson Week 31 Sort and Spell 1 Letter Combinations That Split

	Special Vowel Combinations That Split			
by Letter Combinations That Split	Digraphs That Split			
Sort by Letter Comk	Blends That Split			
	Words with Prefixes			




Reading Horizons Discovery® Spelling Lesson Week 31 Sort and Spell 1

Word Bank

fungus	basket	mistake
sister	dismiss	magnet
discuss	escape	follow
signal	plastic	misplace
discount	mislead	hospital
system	tangle	stranger
shallow	illusion	





Reading Horizons Discovery® Spelling Lesson Week 31 Sort and Spell 1 Sentences

-		
Name	 Data	
name .	Duie	

Using the words in the Word Sort, fill in the blanks to complete the sentences below.

1. The yellow flag is the end of the p		o swim in the
2. My oldest v of my hair.	vill know how to get this _	out
3. To be safe, it is important to approaches		do if a
4. Does this hat tors and nurses?	ave an intercom	to alert doc-
5. You cannot pick up a paper of need to use a real		toy. You will
6. Do not someo in the wrong place.	ne who will	you or you will end up
7. Our substitute teacher said i so early for lunch.	it was a to	o us
8. My family got Even if it was an		
9. Do not the food for lunch.	picnic or	we will not have any
10. Did you know that mushro	oms grow from a	?



Reading Horizons Discovery® Spelling Lesson Week 31 Sort and Spell 1 Word Sort Questions

	_
Mama	
Name	Duie

Using the words in the Word Sort, answer the questions below.

1. In the second column, what are the Blends that split?
Which Blend splits most often?
2. In words with a Blend that splits, is the first vowel sound long or short?
3. What are the two prefixes in the words in the first column? What is the root of the word misplace?
4. Which column has the fewest number of words? What is the Digraph that splits?
5. In this sort, list the Special Vowel Combinations that split




Reading Horizons Discovery® Spelling Lesson Week 31 Sort and Spell 2

Word Bank

despair	misspell	danger
blanket	thankful	yellow
trinket	gallon	install
between	toaster	signpost
shallow	signal	magnet
costar	eastern	ranger
ignore	valley	





Copyright © 2018 by Reading Horizons

Reading Horizons Discovery® Spelling Lesson Week 31 Sort and Spell 2 Letter Combinations That Split

or Split	Letter Combinations That Split			
Combinations That Stay Together or Split	Letter Comb			
Sort by Letter Combinations	That Stay Together			
Sort	Letter Combinations That Stay Together			



Reading Horizons Discovery® Spelling Lesson Week 31 Sort and Spell 2 Sentences

Name	 Date
Nulle	 Duie

Using the words in the Word Sort, fill in the blanks to complete the sentences below.

1. The park rode her horse down from the mountain into the below.
2. The warned us of if we didn't stay the lines on the steep road.
3. He used a bucket to scoop a of water out of the end of the swimming pool.
4. We will not need to the new We just plug it in.
5. Do not the name of her when you engrave it on the trophy.
6. The boat sailed away in an direction.
7. Should we get a fridge or some other little to remember our trip?
8. It is hard to that annoying fly.
9. Do not We will find your favorite and blue
10. I was that we stopped at the traffic

