

#### 3<sup>rd</sup> Grade Packet

Decoding Skill 2
Double Consonants

Name:	 	 	



Welcome to the *Reading Horizons Discovery*® Weekly Student Packet! In this packet, you'll find activities that students can do independently along with some activities that require the help of a fluent reader.

#### **Guided Practice Activities**

These activities need to be completed with the help of a fluent reader.

#### **Homework Pages**

Each Homework Page includes a concise overview of what was covered in that week of instruction. This information can serve as a review for the student and as a synopsis for anyone assisting in the home. This skill review was not designed to be reading practice for the student. Each square in the Tic-Tac-Toe design of the page includes instructions for the student. A fluent reader should be available to assist in reading these instructions if necessary.

#### **Building Words Activities**

The student should cut out the accompanying letter cards. A fluent reader should read the Building Words Activity script aloud to the student while the student uses the cards to spell the words. The letter cards include both upper-and lowercase letters. Encourage the student to practice proper capitalization by only using the uppercase letters when necessary.

#### **Independent Practice Activities**

These activities are designed to allow the student to complete them independently. In some cases, small portions of the activities below (like instructions) may require minimal involvement by a fluent reader.

#### **Cloze Passages**

The student should use the words on the second page of the activity to fill in the blanks on the first page. The passages are designed to include only words that students have learned the necessary skills to read independently.

#### **Building Words Transfer Cards**

The Building Words Transfer Card uses words from the Building Words Activity in sentences designed to help students practice reading skills.

#### **Practice Pages**

Instructions at the top may need to be read to the student.

#### **Sort and Spell Activities**

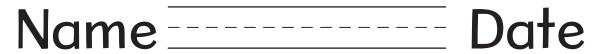
Happy Reading and Spelling!

Sort and Spell activities include three parts: the Word Sort, Fill-in-the-Blank Sentences, and Word Sort Questions. The Word Sort Questions are designed to challenge the student to think critically, so many of these questions will need to be read to the student. The other parts are designed for independent practice.

In the Word Sort, the words can be cut out and moved into the appropriate columns on the sort page. The student could also use the words in the bank as a reference and write the words into the correct columns. The student should use the words from the sort to complete the Fill-in-the-Blank sentences.

The Reading Horizons Team	
For more information, contact your teacher at	

#### **Weekly Spelling Homework**



#### (Form A) Spelling LESSON WEEK 17: Decoding Skill 2 and Double Consonants

**Spelling Skill:** Decoding Skill 2: When there is a word with more than one syllable and there are two consonants between vowels, the consonants will split. Double consonants in a word cause the preceding vowel to be short and are usually used to spell one consonant sound (*cc* can be used to spell either one or two consonant sounds).

Word Bank Example Word Skill Words Most Common Words					
ăbsĕnt hj¢cŭp	absent hiccup puppet envy success	children muffin accent contest jumbo	until kitten inflate accuse hummus	other would could little different	

#### **Spelling Tic Tac Toe**

Using words from the word bank above, complete at least 3 squares in a row. Show your work on the back of this page in the corresponding squares (e.g., if you choose to complete the activity in square 1, write your response in the grid on the back of this page in the square with the number 1). Return this page to your teacher.

Spell and prove two skill words from the word bank.	Write and prove two skill words from the word bank that have double consonants that make two different sounds.	3. Spell and prove two skill words from the word bank.
4. Write two skill words from the word bank in which the last syllable follows Phonetic Skill 2.	5. Spell and prove three skill words from the word bank.	6. Write and prove two skill words from the word bank that have double consonants that make one consonant sound.
7. Spell and prove two skill words from the word bank.	8. Write two skill words from the word bank in which the last syllable follows Phonetic Skill 1.	9. Spell and prove two skill words from the word bank.



1.	2.	3.
<b>1</b> .	2.	<b>5</b> .
4.	5.	6.
¬·	3.	0.
7.	8.	9.
<b>,</b> .	0.	3.

# Review Activities Lesson Week 17

Building Words Review Activity for Spelling Lesson Week 17 Part 1 of 3, Decoding Skill 2

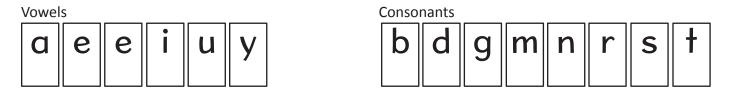
<b>&gt;</b>	
	(C)
H	
ш	
ш	<b>&gt;</b>
4	C

# <u>Q</u> 5 S 3 D 3 (1) 9

#### **Review Activities Lesson Week 17**

### Building Words Review Activity for Spelling Lesson Week 17 Part 1 of 3, Decoding Skill 2

42 Sounds Cards (one of the following for each student):



#### **Skill Review**

For skill information, see Grade 3 Instructor Cards for Spelling Lesson Week 17.

#### **Building Words**

Let's practice spelling two-syllable words that follow Decoding Skill 2. When spelling words with more than one syllable, use patterns of the Five Phonetic Skills as you spell each syllable.

Let's begin by spelling words syllable by syllable. Remember, each syllable has a working vowel.

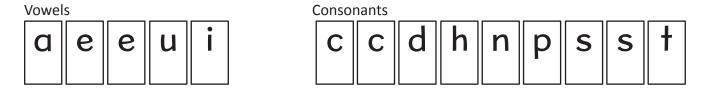
- Using two letters, spell the first syllable in the word admit. Spell /ăd/. Which phonetic skill does the
  first syllable follow? (Phonetic Skill 1) Correct. Now spell the second syllable in the word. Spell /mĭt/.
  Which phonetic skill does the second syllable follow? (Phonetic Skill 1) Correct. Put the two syllables
  together to spell admit. I admit that I made a mistake.
- 2. Spell the first syllable in the word *absent*. Spell /ăb/. Which phonetic skill does the first syllable follow? (Phonetic Skill 1) Correct. Now spell the second syllable in the word. Spell /sent/. Which phonetic skill does the second syllable follow? (Phonetic Skill 2) Correct. Put the two syllables together to spell *absent*. They were *absent* from the meeting.
- 3. Spell the first syllable in the word *rugby*. Spell /rŭg/. Which phonetic skill does the first syllable follow? (Phonetic Skill 1) Correct. Remember what you learned about the Last Job of Y and spell the second syllable in the word. Spell /bē/. Which phonetic skill does the second syllable follow? (Phonetic Skill 3) Correct. Put the two syllables together to spell *rugby*. They are playing *rugby*.
- 4. Spell the first syllable in the word *debate*. Spell /dē/. Using Phonetic Skill 4, spell the second syllable in the word. Spell /bāte/. Put the two syllables together to spell *debate*. The students will *debate* this topic.
- 5. Spell the first syllable in the word *retain*. Spell /re/. Using Phonetic Skill 5, spell the second syllable in the word. Spell /tain/. Put the two syllables together to spell *retain*. She can *retain* information very well.

#### **Beat the Clock**

Ask students to use the Sounds Cards from this lesson to form as many words as they can in a specific amount of time (1-5 minutes depending on the needs of your students).

### Building Words Review Activity for Spelling Lesson Week 17 Part 3 of 3. Double Consonants

42 Sounds Cards (one of the following for each student):



#### Skill Review

For skill information, see Grade 3 Instructor Cards for Spelling Lesson Week 17.

#### **Building Words**

Let's practice spelling words with double consonants, using the Sounds Cards.

- 1. Say the word *accent*. The first *c* makes the /k/ sound, and the second *c* makes the /s/ sound. Spell the first syllable in the word. Spell **/ăk/**. Now spell the second syllable in the word. Spell **/sĕnt/**. Put the two syllables together to spell *accent*. Each speaker had a different *accent*.
- 2. Say the word *hiccup*. Spell the first syllable in the word. Spell /hĭk/. Now spell the second syllable in the word. Spell /kŭp/. Put the two syllables together to spell *hiccup*. Did you just *hiccup*?
- 3. Say the word **succeed**. The first c makes the /k/ sound, and the second c makes the /s/ sound. Spell the first syllable in the word. Spell **/sŭk/**. Using adjacent vowels **ee**, spell the second syllable in the word. Spell **/sēd/**. Put the two syllables together to spell **succeed**. I hope that you **succeed** at the project.
- 4. Say the word *access*. The first *c* makes the /k/ sound, and the second *c* makes the /s/ sound. Spell the first syllable in the word. Spell **/ăk/**. Now spell the second syllable in the word. Spell **/sĕs/**. Put the two syllables together to spell *access*. The children can *access* the library this afternoon.

#### **Beat the Clock**

Ask students to use the Sounds Cards from this lesson to form as many words as they can in a specific amount of time (1-5 minutes depending on the needs of your students).

#### **Bonus Activity**

Have students write one sentence using as many words from the lesson as they can.

#### **Skill Review**

For skill information, see Instructor Cards for Spelling Lesson Week 17 Part 3.

# Review Activities Lesson Week 17

Building Words Review Activity for Spelling Lesson Week 17 Part 3 of 3, Double Consonants

O	
O	
H	S
	(C)
ш	
L	
4	

# <u>Q</u> 0 C S S D (1)

#### Reading Horizons Discovery® Spelling Lesson Week 17 Cloze Passage

	 _
Name	
Name	 LINTP
	 Duic

'I hope my mom and dad give me a	white	as a gift
this," said Bennet.		
'I hope so too!" said Bindy. "You coulc	me over	to play with
your new! That would make	me so"	
'They might get me a, but I d	on't think they wo	ould want a pet
that yaps," said Bennet.		
'Maybe they will get you one of those	rabbits t	hat is as
big as a dog!" said Bindy.		
'No, I don't that they would	do that," said Benr	net, "but I
wouldn't if they did!"		



# Reading Horizons Discovery® Spelling Lesson Week 17 Cloze Passage Decoding Skill 2 and Double Consonants

bunny expect fluffy happy
invite jumbo object
puppy rabbit Sunday

# Spelling Lesson Week 17 Building Words Transfer Card 1 of 3

Words:

admit absent rugby debate retain

Sentence:

I admit that I was absent from the rugby game.

# Spelling Lesson Week 17 Building Words Transfer Card 3 of 3

Words:

accent hiccup succeed access

Sentence:

We hope you succeed in gaining access.

Name	

Every syllable has a working vowel. Some words have more than one syllable. There are two skills used to separate words into syllables. This is Decoding Skill 2.

#### Lesson 66: Decoding Skill 2

- 1. Mark under the word.
- campus
- 2. Go back to the first vowel.
- campus
- 3. Look at the first vowel, a. How many guardian consonants follow a? Two. Two guardian consonants will SPLIT! M will stay in the first syllable; p will move on to the next. Box the first syllable.

4. Will a be long or short? It still has a guardian, so mark it short. It's not necessary to star guardians now; just think them!

- 5. Is the vowel *u* long or short? Short, because it has a guardian. Mark the *u* short.
- 6. Box in the last syllable.



Prove and read the following words. The first word has been done for you.

sŭbmit candy splendid

napkin contest fancy contact dictate compel



Name	

When two of the same consonants are together in a word, only one consonant sound is heard. When the consonant c is doubled in a word, sometimes there are two consonant sounds.

#### **Lesson 68: Double Consonants**

When a consonant is doubled, you hear only one consonant sound. Apply Decoding Skill 2 to split the double consonants. Then draw a line through the first of the double consonants to make it silent.

Examples: bonnet

Prove and read the following words:

fluffy

appeal

coffee

office

immense cabbage

Sometimes the consonant c is doubled in a word. If the second consonant c is followed by the vowels a, o, or u, there is only one /k/ sound. The first c is silent. If the second c is followed by i or e, the first c says /k/, and the second c says /s/.

Examples: accuse

Prove and read the following words:

accept acclaim accrue accent accede



# Copyright © 2018 by Reading Horizons

# Reading Horizons Discovery® Spelling Lesson Week 17 Sort and Spell 2 Double Consonants

Sort by Double Consonants CC Sounds	CC Makes Two Sounds				
Sort by Double Cor	CC Makes One Sound				




# Reading Horizons Discovery® Spelling Lesson Week 17 Sort and Spell 2

# **Word Bank**

saccess	dccess	Becca	vaccine	paasons
accuse	stucco	hiccup	accept	accent





## Reading Horizons Discovery® Spelling Lesson Week 17 Sort and Spell 2 Sentences

Name	 Date
Nulle	 Duie

### Using the words in the Word Sort, fill in the blanks to complete the sentences below.

1. Mom and I took our new puppy to the vet for a or shot.		
2 is the best student in our math class.		
3. Please this gift from me.		
4. Red drapes will the gray sofa.		
5. Best of luck on your quiz! I hope you		
6. After my first, I drank a cup of water and hoped they would go away.		
7. She did not me of trying to the hot tub after closing time.		
8. The play was a huge!		
9. The outside of your home is brick; the outside of my home is		



## Reading Horizons Discovery® Spelling Lesson Week 17 Sort and Spell 2 Word Sort Questions

	 _
Name	
INGILLE	 <b>Duile</b>

Using the words in the Word Sort, answer the questions below.

1. How many words have a Rainbow S?
2. What is the sound of the second <i>c</i> in <i>hiccup</i> ?
3. What is the sound of the first <i>c</i> in <i>hiccup</i> ?
4. What is the sound of the second c in success?
5. What is the sound of the first <i>c</i> in <i>success</i> ?

