

3rd Grade Packet

Phonetic Skill 5 Spelling with -K



Welcome to the *Reading Horizons Discovery*® Weekly Student Packet! In this packet, you'll find activities that students can do independently along with some activities that require the help of a fluent reader.

Guided Practice Activities

These activities need to be completed with the help of a fluent reader.

Homework Pages

Each Homework Page includes a concise overview of what was covered in that week of instruction. This information can serve as a review for the student and as a synopsis for anyone assisting in the home. This skill review was not designed to be reading practice for the student. Each square in the Tic-Tac-Toe design of the page includes instructions for the student. A fluent reader should be available to assist in reading these instructions if necessary.

Building Words Activities

The student should cut out the accompanying letter cards. A fluent reader should read the Building Words Activity script aloud to the student while the student uses the cards to spell the words. The letter cards include both upper-and lowercase letters. Encourage the student to practice proper capitalization by only using the uppercase letters when necessary.

Independent Practice Activities

These activities are designed to allow the student to complete them independently. In some cases, small portions of the activities below (like instructions) may require minimal involvement by a fluent reader.

Cloze Passages

The student should use the words on the second page of the activity to fill in the blanks on the first page. The passages are designed to include only words that students have learned the necessary skills to read independently.

Building Words Transfer Cards

The Building Words Transfer Card uses words from the Building Words Activity in sentences designed to help students practice reading skills.

Practice Pages

Instructions at the top may need to be read to the student.

Sort and Spell Activities

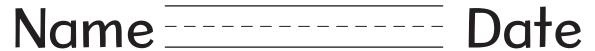
Happy Reading and Spelling!

Sort and Spell activities include three parts: the Word Sort, Fill-in-the-Blank Sentences, and Word Sort Questions. The Word Sort Questions are designed to challenge the student to think critically, so many of these questions will need to be read to the student. The other parts are designed for independent practice.

In the Word Sort, the words can be cut out and moved into the appropriate columns on the sort page. The student could also use the words in the bank as a reference and write the words into the correct columns. The student should use the words from the sort to complete the Fill-in-the-Blank sentences.

The Reading Horizons Team	
For more information, contact your teacher at	

Weekly Spelling Homework



(Form B) Spelling LESSON WEEK 11: Phonetic Skill 5 and Spelling with -K

Spelling Skill: Phonetic Skill 5: When some vowel combinations are adjacent, the second vowel is silent, and the first vowel is long. These are the nine most common adjacent vowel combinations: *ai*, *ay*, *ea*, *ee*, *oa*, *oe*, *ui*, *ue*, *ie*. Use these combinations at the beginning or in the middle of words: *ai*, *ea*, *oa*, *ui*. Use these combinations at the end of words: *ay*, *ea*, *ee*, *oe*, *ue*, *ie*. You can also use *ea* and *ee* in the middle. When the /k/ sound comes after beginning or middle adjacent vowel spellings *e-a*, *o-a*, or *e-e*, spell the /k/ sound with the letter -k.

Word Bank Example Word Skill Words Most Common Words				
glee x*	glee claim juice seek quain t	spray doe hue meet bay	meat soak tie speak pie	new only know over look

Spelling Tic Tac Toe

Using words from the word bank above, complete at least 3 squares in a row. Show your work on the back of this page in the corresponding squares (e.g., if you choose to complete the activity in square 1, write your response in the grid on the back of this page in the square with the number 1). Return this page to your teacher.

Spell and prove two skill words from the word bank.	Write two skill words from the word bank that have the same vowel sound.	3. Spell and prove two skill words from the word bank.
4. Choose one skill word from the word bank. Write the word, and then draw a picture to illustrate the meaning of the word.	5. Spell and prove three skill words from the word bank.	6. Write and prove two skill words from the word bank that rhyme.
7. Spell and prove two skill words from the word bank.	8. Write two words that sound the same but are spelled differently and have different meanings.	9. Spell and prove two skill words from the word bank.



1.	2.	3.
1 .	2.	5 .
4.	5.	6.
¬·	3.	0.
7.	8.	9.
, .	0.	3.

Review Activities Lesson Week 11

Building Words Review Activity for Spelling Lesson Week 11 Phonetic Skill 5 and Spelling with -K

Y	
H	S
0	
E	
E	
4	

人 5 S 0 D (1) 3

Review Activities Lesson Week 11

Building Words
Review Activity for Spelling Lesson Week 11
Phonetic Skill 5 and Spelling with -K
Alternates

	y -
U	
•-	
0	
0	
П	
Ä	

0 00 00 eq

Review Activities Lesson Week 11

Building Words Review Activity for Spelling Lesson Week 11 Phonetic Skill 5 and Spelling with -K

42 Sounds Cards (one of the following for each student):

Vowels	Consonants	
a e e o i	b k I m n p r s	t

Skill Review

For skill information, see Grade 3 Instructor Cards for Spelling Lesson Week 11.

Building Words

Let's practice spelling words that follow Phonetic Skill 5.

- 1. Spell the word **beat**. She likes the beat of this song.
- 2. Spell the word *roam*. The horse likes to *roam* around the field.
- 3. Spell the word *mail*. I need to *mail* this letter.
- 4. Spell the word *tie*. Can you *tie* my shoelace?
- 5. Spell the word **seem**. They seem like nice people.

Let's practice spelling words that end with -k.

- 6. Change the word *seem* to spell *seek*. Remember, the long *e* vowel sound can be formed using different letter combinations. In the word *seek*, the long *e* vowel sound is formed by the adjacent vowels *e-e*. They *seek* treasure.
- 7. Change the word *seek* to spell *speak*. Remember, the long *e* vowel sound can be formed using different letter combinations. In the word *speak*, the long *e* vowel sound is formed by the adjacent vowels *e-a*. Actors need to *speak* clearly.
- 8. Change the word *speak* to spell *soak*. Let's *soak* the dishes before we wash them.
- 9. Change the word *soak* to spell *sink*. She will clean the *sink*.
- 10. Change the word *sink* to spell *silk*. The shirt is made of *silk*.

Beat the Clock

Ask students to use the Sounds Cards from this lesson to form as many words as they can in a specific amount of time (1-5 minutes depending on the needs of your students).

Bonus Activity

Have students write one sentence using as many words from the lesson as they can.


Transfer

Have students read the words and the sentence from Building Words Transfer Card Lesson Week 11. Check for accuracy and automaticity.

Reading Horizons Discovery® Spelling Lesson Week 11 Cloze Passage

Name	 Date

Next _	, we will take the	to a	_ inn near the
	We will pull up a	on the beach an	d watch the
and the	e of the waves. We	e may on	the sand and
	_, or we may dip a	_ into the water to	test the heat.





Reading Horizons Discovery® Spelling Lesson Week 11 Cloze Passage Phonetic Skill 5 and Spelling with -K

foam	lie	quaint	read
sea	seat	spray	
toe	train	week	



Building Words Transfer Card 1 Spelling Lesson Week 11

Words:

sink ie mail soak speak roam seek beat

seem

silk

Sentence:

Do not soak the silk tie to clean it.

Name

Phonetic Skill 5: When two vowels are adjacent, the second vowel is silent, and the first vowel is long.

Lesson 50: Phonetic Skill 5

Prove and read these words. The first word has been done for you.

seen
eat
faint
true
gloat
play
speak
scream

glee	heal
sprain	rain
gray	plair
meat	seat
dream	sail
strain	leap
toe	tee
groan	doe

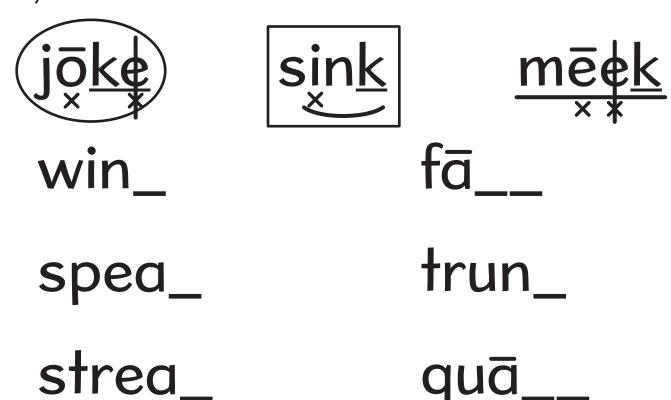


Name

There are many ways to spell words with the ending sound /k/. Here are two ways: *ke* and *k*.

Lesson 52: Spelling with -K

Each of the words below ends in a /k/ sound. Finish the words by adding *k* or *ke*. Read the words. <u>Underline</u> adjacent vowel words. <u>Circle</u> silent *e* words. Put a <u>box</u> around words with a Special Vowel Combination. Be sure to mark all of the words. The first three words have been done for you.



Write a sentence, using either a word ending in k or ke. Then read the sentence.




Reading Horizons Discovery® Spelling Lesson Week 11 Sort and Spell 1

Word Bank

oak	each	eat
aim	see	fruit
rain	clean	teeth
paid	coat	stain
juice	read	sed
pie	clue	+ 0e
Wdy	t ree	





Copyright © 2018 by Reading Horizons

Reading Horizons Discovery® Spelling Lesson Week 11 Sort and Spell 1 Phonetic Skill 5

el Combinations	End				
Sort words with Beginning, Middle, and Ending Adjacent Vowel Combinations	Middle				
Beginning, Middle, and	Mid				
Sort words with I	Beginning				



Reading Horizons Discovery® Spelling Lesson Week 11 Sort and Spell 1 Sentences

Name	 Date
Nume	 Duile

Using the words in the Word Sort, fill in the blanks to complete the sentences below.

1. I will dip my	in the	before going	in all the
2. This	is an	, but that one is a	pine.
3. Min had a snack	of	and nuts with her gla	ss of
4. Will you	the next	to me?	
5 is ju	st water, so it w	ill not m	ny new
6 of u	s will	a slice of	after the meal.
7. You should	to	your	twice a day.
8. Gabe	_ for his lunch v	vith ten dimes.	
9. Did you	my glasses	on the desk?	



Reading Horizons Discovery® Spelling Lesson Week 11 Sort and Spell 1 Word Sort Questions

	 _	
Mama	 Data	
Name	17(118	
144110		

Using the words in the Word Sort, answer the questions below.

1. Write a pair of rhyming words from the sort that end with adjacent vowel combinations,,
2. Which two words from the sort rhyme with adjacent vowel combinations in the middle of a word?
3. Which two words from the sort sound the same but have different meanings and spellings?,
4. Which words from the sort begin with a Blend?
5. Which two words from the sort end with a Digraph?,



Copyright © 2018 by Reading Horizons

Reading Horizons Discovery® Spelling Lesson Week 11 Sort and Spell 2 Spelling with -K, -CK, and -KE

'k/	-KE				
Sort by Spelling of /	-CK				
	-K				




Reading Horizons Discovery® Spelling Lesson Week 11 Sort and Spell 2

Word Bank

joke	lake	shake	truck	oak	sack	
dock	rock	pick	<u>¥</u>	spoke	fleck	drink
seek	silk	speak	junk	strike	duck	iike





Reading Horizons Discovery® Spelling Lesson Week 11 Sort and Spell 2 Sentences

Name	 Date

Using the words in the Word Sort, fill in the blanks to complete the sentences below.

1. There is a cute	_ and some	near the				
2. Jim swung the bat but got a						
3. She made the	for her boats from an	tree.				
4. We put the old Dad's	_ in a and	I drove it to the dump in				
5. I the	she told when she	to our class.				
6. Tom will a	and eat som	e fries.				
7. I will up that _	on the tra	il so that you don't trip.				
8. Is there a of do	ust on that	dress?				
9. Can I with you about the plans for the day?						
10. If I stub my toe again, I wi	II first aid					



Reading Horizons Discovery® Spelling Lesson Week 11 Sort and Spell 2 Word Sort Questions

N 1	 D I
Name	 Date

Using the words in the Word Sort, answer the questions below.

1. Do the words that end in -CK have a long or short vowel sound?	
2. Do the words that end in -KE have a long or short vowel sound?	
3. Write at least two words that end in -K and have a long vowel sound.	
4. How many words that end in -K have a short vowel sound?	
5. How many words that end in -K have a Special Vowel Combination?	

