

### 2<sup>nd</sup> Grade Packet

Letter Combinations That Split

Name:	 	 	



Welcome to the *Reading Horizons Discovery*® Weekly Student Packet! In this packet, you'll find activities that students can do independently along with some activities that require the help of a fluent reader.

### **Guided Practice Activities**

These activities need to be completed with the help of a fluent reader.

### **Homework Pages**

Each Homework Page includes a concise overview of what was covered in that week of instruction. This information can serve as a review for the student and as a synopsis for anyone assisting in the home. This skill review was not designed to be reading practice for the student. Each square in the Tic-Tac-Toe design of the page includes instructions for the student. A fluent reader should be available to assist in reading these instructions if necessary.

### **Building Words Activities**

The student should cut out the accompanying letter cards. A fluent reader should read the Building Words Activity script aloud to the student while the student uses the cards to spell the words. The letter cards include both upper-and lowercase letters. Encourage the student to practice proper capitalization by only using the uppercase letters when necessary.

### **Independent Practice Activities**

These activities are designed to allow the student to complete them independently. In some cases, small portions of the activities below (like instructions) may require minimal involvement by a fluent reader.

### **Cloze Passages**

The student should use the words on the second page of the activity to fill in the blanks on the first page. The passages are designed to include only words that students have learned the necessary skills to read independently.

### **Building Words Transfer Cards**

The Building Words Transfer Card uses words from the Building Words Activity in sentences designed to help students practice reading skills.

### **Practice Pages**

Instructions at the top may need to be read to the student.

### **Sort and Spell Activities**

Happy Reading and Spelling!

Sort and Spell activities include three parts: the Word Sort, Fill-in-the-Blank Sentences, and Word Sort Questions. The Word Sort Questions are designed to challenge the student to think critically, so many of these questions will need to be read to the student. The other parts are designed for independent practice.

In the Word Sort, the words can be cut out and moved into the appropriate columns on the sort page. The student could also use the words in the bank as a reference and write the words into the correct columns. The student should use the words from the sort to complete the Fill-in-the-Blank sentences.

The Reading Horizons Team	
For more information, contact your teacher at	

### **Weekly Spelling Homework**



Date

### (Form B) LESSON WEEK 36: Letter Combinations That Split

**Spelling Skill:** In some words, a Blend or Digraph may split to become part of two different syllables. The Blends sc, sk, sp, and st can split to be part of two different syllables. Simply spell each syllable one at a time, applying the skills that you have learned. The Digraph gn splits to be part of two different syllables, and its sound changes from /n/ (e.g., gnaw) to /g/ and /n/ (e.g., signal). When double ls are in different syllables, a preceding o represents the sound /o/, and a preceding o represents the sound /o/, instead of the vowel sounds heard in the Special Vowel Combinations -oll and -all.

Example Word		<u>Word Ban</u> Skill Word		Most Common Words
ĕstimate ××××	estimate magnet village hollow hungry	shallow blister disposal jungle ignite	discuss willow hospital angry suspend	should would could who eye

### **Spelling Tic Tac Toe**

Using words from the word bank above, complete at least 3 squares in a row. Show your work on the back of this page in the corresponding squares (e.g., if you choose to complete the activity in square 1, write your response in the grid on the back of this page in the square with the number 1). Return this page to your teacher.

Spell and prove two skill words from the word bank.	2. Choose a word from the word bank. Then write a sentence using the word.	3. Spell and prove two skill words from the word bank.
4. Write a word from the word bank. Then draw a picture to illustrate the meaning of the word.	5. Spell and prove three skill words from the word bank.	6. Include as many words from the word bank in one sentence as you can.
7. Spell and prove two skill words from the word bank.	8. Choose a word from the word bank that you might read in a science book. Then write a sentence using the word.	9. Spell and prove two skill words from the word bank.



1.	2.	3.
<b>1</b> .	2.	<b>5</b> .
4.	5.	6.
¬·	3.	0.
7.	8.	9.
<b>,</b> .	0.	3.

### **Review Activities Lesson Week 36**

### Building Words Review Activity for Spelling Lesson Week 36 Letter Combinations That Split

**42 Sounds Cards** (one of the following for each student):

Vowel	S				Conso	nants							
а	e	e	i	0	С	g	Ι	Ι	n	p	S	†	W

### **Skill Review**

For skill information, see Instructor Cards for Spelling Lesson Week 36.

### **Building Words**

Let's practice spelling multi-syllabic words that have letter combinations that split.

- 1. Say the word *plastic*. What letter combination splits when you pronounce the word *plastic*? (the *st* Blend) Correct. Spell the first syllable of the word *plastic*; spell **/plăs/**. Spell the second syllable in the word; spell **/tĭk/**. Put the syllables together to spell the word *plastic*. This bottle is glass and that bottle is *plastic*.
- 2. Say the word *escape*. What letter combination splits when you pronounce the word *escape*? (the *sc* Blend) Correct. Spell the first syllable of the word *escape*; spell **/ĕs/**. Spell the second syllable in the word; spell **/kāp/**. Put the syllables together to spell the word *escape*. The hero made a daring *escape*!
- 3. Say the word *signal*. What letter combination splits when you pronounce the word *signal*? (the Digraph *gn*) Correct. Spell the first syllable of the word signal; spell /sig/. Spell the second syllable in the word; spell /nŭl/. The vowel in this syllable uses the schwa sound so THINK /năl/ when you spell this syllable. SAY /nŭl/ when you read it. Put the syllables together to spell the word *signal*. A cell phone has no *signal* up in the mountains.
- 4. Say the word *pillow*. What letter combination splits when you pronounce the word *pillow*? (the Special Vowel Combination -ill) Correct. Spell the first syllable of the word *pillow*; spell /pil/. Spell the second syllable in the word; spell /lō/. Put the syllables together to spell the word *pillow*. That cloud looks like a fluffy *pillow*.
- 5. Say the word *gallon*. What letter combination splits when you pronounce the word? (the Special Vowel Combination -all) Correct. Spell the first syllable of the word *gallon*; spell /găl/. Spell the second syllable in the word; spell /lŭn/. The vowel in this syllable uses the schwa sound so THINK /lŏn/ when you spell this syllable. SAY /lŭn/ when you read it. Put the syllables together to spell the word *gallon*. There are 16 cups in a *gallon* of milk.

### **Beat the Clock**

Ask students to use the sound cards from this lesson to form as many words as they can in a specific amount of time (1-5 minutes depending on the needs of your students and available time). As an alternative, have students write as many words as they can using the letters in this lesson.

(continued on next page)

### Review Activities Lesson Week 36

(continued from previous page)

### **Bonus Activity**

Have students write a sentence using one or more words from the lesson.

### **Transfer**

Have students read the words and the sentence from Building Words Transfer Card Lesson Week 36. Check for accuracy and automaticity.

# Review Activities Lesson Week 36

Building Words Review Activity for Spelling Lesson Week 36 Letter Combinations That Split

O	
O	<b>&gt;</b>
0	
	S
ш	
ш	
4	


### 9 8 0 D (1)

### Reading Horizons Discovery® Spelling Lesson Week 36 Cloze Passage

	Name		Date
--	------	--	------

Based on *Reading Horizons Discovery® Little Book "Castles"* 

Have you eve	er seen a castle li	ike the one that	lived in? Last
year, I travel	ed with my	to Germany. W	e saw many castles that
were built h	undreds of years	ago.	
It was the	to keep	prisoners in the lowe	est part of some castles
so they could	d not k	pefore it was time to	send them to
the	_•		
I was impres	sed by the big, st	tone wall that surrou	ınded each castle.
When I look	ed over one ston	e wall, I could see a	little
in the	. Old castles	are fun to see.	





### Reading Horizons Discovery® Spelling Lesson Week 36 Cloze Passage Letter Combinations That Split Word Bank

sister custom valley

escape village Cinderella

gallows



## **Building Words Transfer Card** Spelling Lesson Week 36

# Letter Combinations That Split

Words:

signal escape plastic

pillow

gallon

Sentence:

I put a single gallon of milk in the basket.

Name	The four Blends that split most often in multi-syllabic words are sc, sk, sp, and st. Often, Special Vowel Combinations will split in multi-syllabic words, and the first vowel sound will change.
Lesson 94: Letter Combina	tions That Split
Read the following sentences. Ci the Blends split. Write and prove thos provided. The first sentence has bee	se words in the spaces n done for you.
<ol> <li>Hey mister! Is that your basket?</li> <li>Please use your whisper voice. We others.</li> </ol>	
3. That was a fantastic dinner! When paper plates?	re do we dispose of the
4. Where is the fire escape at the hos	spital?
Read the sentences below. Circle the Special Vowel Combinations spliwords in the spaces provided.	•
1. There is a lot of fungus growing dow fungus valley  2. Don't tangle the swings, or it will make	
3. Janice twisted her ankle on a rock in	that shallow pond.

4. Did the Tooth Fairy sprinkle fairy dust on my pillow?




Reading Horizons Discovery® Spelling Lesson Week 36 Sort and Spell 1

Y
$\Box$
Q
$\mathbf{\Omega}$
0
2
0
2

cognate	gnat	gnome	ignite	magnet	resign	signal	
align	design	gnarl	gnu	ignore	prognosis	sign	stagnant





## Reading Horizons Discovery® Spelling Lesson Week 36 Sort and Spell 1

Words	Words with a GN Digraph
Words with a GN Digraph that Splits	Words with a GN Digraph that Stays Together



### Reading Horizons Discovery® Spelling Lesson Week 36 Sort and Spell 1 Sentences

Name	 Date	
Nume	 Duie	

### Using the words in the Word Sort, fill in the blanks to complete the sentences below.

1. If water in a pond isn't moving, it can be called					
2. You can use a to pick up the paper clips.					
3. A wet match cannot a fire.					
4. That is annoying!					
5. The train will once before it stops.					
6. Mom will our house without a swimming pool.					
7. The exit is in the back of the room.					
8. If you your alarm clock, you will be late.					



### Reading Horizons Discovery® Spelling Lesson Week 36 Sort and Spell 1 Word Sort Questions

	 _	
Name		
Marne	 LIMTE	
140110		_

Using the words in the Word Sort, answer the questions below.

1. How many one-syllable words are in the first column?
2. In words where the <i>gn</i> Digraph stays together, is <i>gn</i> found at the beginning, in the middle, or at the end of each word?
3. Write two words from the sort that begin with the same four letters



## Reading Horizons Discovery® Spelling Lesson Week 36 Sort and Spell 2


Words with Letter Combinations	Words with Letter Combinations That Stay Together				
Words with L	Words with Letter Combinations That Split				

## Reading Horizons Discovery® Spelling Lesson Week 36 Sort and Spell 2

**Word Bank** 

le basket	lete concrete	ne explain	stic historic	ore mistake	ice sister	kle system	٥
ample	complete	decline	fantastic	implore	replace	sprinkle	village





### Reading Horizons Discovery® Spelling Lesson Week 36 Sort and Spell 2 Sentences

Name	 Date	
Nume	 Duie	

### Using the words in the Word Sort, fill in the blanks to complete the sentences below.

1. There is a of fruit on the table.
2. The sidewalk is made of
3. I made a small on my test.
4. That play was!
5. The is across the river.
6. We need to the burned-out light bulb.
7. I have two brothers and one
8. How much salt do you on your food?



### Reading Horizons Discovery® Spelling Lesson Week 36 Sort and Spell 2 Word Sort Questions

	_
Name	
Name	 LICITE

Using the words in the Word Sort, answer the questions below.

1. Which words have three syllables?
2. Which Blends split in words in the first column?
3. Write a word from the sort that has a Special Vowel Combination that splits.

