

1st Grade Packet

S-Blends



Welcome to the *Reading Horizons Discovery*® Weekly Student Packet! In this packet, you'll find activities that students can do independently along with some activities that require the help of a fluent reader.

Guided Practice Activities

These activities need to be completed with the help of a fluent reader.

Homework Pages

Each Homework Page includes a concise overview of what was covered in that week of instruction. This information can serve as a review for the student and as a synopsis for anyone assisting in the home. This skill review was not designed to be reading practice for the student. Each square in the Tic-Tac-Toe design of the page includes instructions for the student. A fluent reader should be available to assist in reading these instructions if necessary.

Building Words Activities

The student should cut out the accompanying letter cards. A fluent reader should read the Building Words Activity script aloud to the student while the student uses the cards to spell the words. The letter cards include both upper-and lowercase letters. Encourage the student to practice proper capitalization by only using the uppercase letters when necessary.

Independent Practice Activities

These activities are designed to allow the student to complete them independently. In some cases, small portions of the activities below (like instructions) may require minimal involvement by a fluent reader.

Cloze Passages

The student should use the words on the second page of the activity to fill in the blanks on the first page. The passages are designed to include only words that students have learned the necessary skills to read independently.

Building Words Transfer Cards

The Building Words Transfer Card uses words from the Building Words Activity in sentences designed to help students practice reading skills.

Practice Pages

Instructions at the top may need to be read to the student.

Sort and Spell Activities

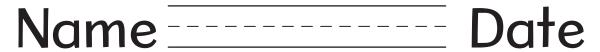
Happy Reading and Spelling!

Sort and Spell activities include three parts: the Word Sort, Fill-in-the-Blank Sentences, and Word Sort Questions. The Word Sort Questions are designed to challenge the student to think critically, so many of these questions will need to be read to the student. The other parts are designed for independent practice.

In the Word Sort, the words can be cut out and moved into the appropriate columns on the sort page. The student could also use the words in the bank as a reference and write the words into the correct columns. The student should use the words from the sort to complete the Fill-in-the-Blank sentences.

The Reading Horizons Team	
For more information, contact your teacher at	

Weekly Spelling Homework



(Form B) Spelling LESSON WEEK 5: S-Blends

Spelling Skill: This spelling lesson will consist of words created using *S*-Blends. A Blend is two consonants together in a word that keep their own sounds. A Blend can be found anywhere in a word but must be able to start a word. There are eight two-letter *S*-Blends (*sc, sk, sl, sm, sn, sp, st, sw*). There are four three-letter *S*-Blends (*scr, spr, str, squ*).

Example Word		<u>Word Bar</u> Skill Wor		Most Common Words
spot	spot	skin	best	from
	grasp	pest	scan	what
×	crust	crisp	snag	of
	swim	mask	skip	a
	swam	skid	step	was

Spelling Tic Tac Toe

Using words from the word bank above, complete at least 3 squares in a row. Show your work on the back of this page in the corresponding squares (e.g., if you choose to complete the activity in square 1, write your response in the grid on the back of this page in the square with the number 1). Return this page to your teacher.

Spell and mark one skill word from the word bank.	2. Write two skill words from the word bank that rhyme.	3. Spell and mark one skill word from the word bank.
4. Write the word that ends with an -sk Blend, and draw a picture to show what the word means.	5. Spell and mark one skill word from the word bank.	6. Choose one row of three skill words from the word bank, and highlight the Blend or Blends in each word.
7. Spell and mark one skill word from the word bank.	8. Write a sentence using one Most Common Word and one skill word from the word bank.	9. Spell and mark one skill word from the word bank.



1.	2.	3.
1 .	2.	5 .
4.	5.	6.
¬·	3.	0.
7.	8.	9.
, .	0.	3.

Review Activities Lesson Week 5

Building Words Review Activity for Spelling Lesson Week 5 S-Blends

42 Sounds Cards (one of the following for each student):



Skill Review

For skill information, see Grade 1 Instructor Cards for Spelling Lesson Week 5.

Building Words

Let's start by spelling words with two-letter S-Blends, using the sound cards.

- 1. The first word has the vowel sound /i/. Spell the word **skip**. Can you skip across the floor?
- 2. Spell the word *slid*. He *slid* across the ice.
- 3. Spell the word **swim**. We like to swim in the pool.
- 4. Now the vowel sound will change to /ŭ/. Spell the word *smug*. To feel *smug* means to be very proud of oneself.
- 5. Now the *S*-Blend will appear at the end of the word. Spell the word *task*. She is working on an important *task*.
- 6. Change the word *task* to the word *must*. We *must* clean up the classroom.

Now we will spell words with three-letter S-Blends.

- 7. Spell the word *split*. The students *split* into two groups.
- 8. Change the word *split* to spell the word *squid*. We saw a *squid* at the aquarium.
- 9. Spell the word **scrap**. I put the scrap of paper in the recycling bin.
- 10. Spell the word *strum*. My fingers gently *strum* the guitar strings.

Beat the Clock

Ask students to use the sound cards from this lesson to form as many words as they can in a specific amount of time (1-5 minutes depending on the needs of your students and available time).

Bonus Activity

In one column, have students write as many words as they can that have two-letter S-Blends. In a second column, have them write as many words as they can that have three-letter S-Blends.


Transfer

Have students read the words and the sentence from Building Words Transfer Card Lesson Week 5. Check for accuracy and automaticity.

Review Activities Lesson Week 5

Building Words Review Activity for Spelling Lesson Week 5 S-Blends

~	>
O	
	()
O	
H	G
4	



Reading Horizons Discovery® Spelling Lesson Week 5 Cloze Passage 1

Name	 Date
name	Date

Based on the Reading Horizons Discovery® Little Book "Ants"

Ants can have nests in logs and _____.

An ant will _____ its day getting small _____ for the _____.

When red ants get mad, they can _____ at your _____.





Reading Horizons Discovery® Spelling Lesson Week 5 Cloze Passage 1 S-Blends

nest scraps skin

snip spend stumps



Building Words Transfer Card 1 Spelling Lesson Week 5

Words:

smug scrap swim squid split slid skip must

strum

task

The squid must swim past.


Sentence:

Name		
------	--	--

There are eight two-letter S-Blends: sc, sk, sl, sm, sn, sp, st, and sw. Note: The sc Blend takes the vowels a, o, and u, and the sk Blend takes i and e (remember the c/k rule).

Lesson 20: S-Blends

Read each Blend, slide, and word. Write and read each word two times.



Write a sentence, using a word with an S-Blend. Then read the word.


Reading Horizons Discovery

Reading Horizons Discovery $^{\otimes}$ Spelling Lesson Week 5 Sort and Spell 1

Word Bank

scab	scat	slam	slug	smug		
mask	scdn	skip	slip	smog		





Reading Horizons Discovery® Spelling Lesson Week 5 Sort and Spell 1

	SM				
d SM Blends	75				
<i>SC, SK, SL,</i> an	SK SL				
	SC				



Reading Horizons Discovery® Spelling Lesson Week 5 Sort and Spell 1 Sentences



Using the words in the Word Sort, fill in the blanks to complete the sentences below.

1. When did you get that on your leg?
2. Do not on the rug.
3. ", cat!" said Sam.



Reading Horizons Discovery® Spelling Lesson Week 5 Sort and Spell 1 Word Sort Questions

Name =	Date
Using the wo	rds in the Word Sort, answer the questions below.
	vel comes after the words in the sort that the <i>sc</i> blend?
2. Which wo	rd from the sort ends with a Blend?



Reading Horizons Discovery® Spelling Lesson Week 5 Sort and Spell 2

	SW				
d SW Blends	ST				
<i>SN, SP, ST,</i> an	SP ST				
	SN				




Reading Horizons Discovery® Spelling Lesson Week 5 Sort and Spell 2

~
Ø
$\mathbf{\Omega}$
5
9
3

crust	list	snip	stem	swim		T	· · · · · · · · · · · · · ·
crisp	fast	snap	spin	stop	+	+	+ · · · · · · · · · · · · · ·





Reading Horizons Discovery® Spelling Lesson Week 5 Sort and Spell 2 Sentences

	_
Name	 LICITO
MUIIC	Duic

Using the words in the Word Sort, fill in the blanks to complete the sentences below.

1. Stan can run	·
2. This	_ is crisp.
3. I can	fast with fins on.



Reading Horizons Discovery® Spelling Lesson Week 5 Sort and Spell 2 Word Sort Questions

Name	 Date

Using the words in the Word Sort, answer the questions below.


1.	Write	one	word	from	the	sort	that	begins	and	ends
	with a	Blei	nd?							

2. How many words from the sort have an *st*-Blend?



Reading Horizons Discovery® Spelling Lesson Week 5 Sort and Spell 3

Bank	scrap	sprig	sprint	strum	strut		
Word	strap	splat	scram	squid	split		+



Reading Horizons Discovery® Spelling Lesson Week 5 Sort and Spell 3

, and STR	SPR				
Three-Letter S-Blends SCR, SPL, SPR, SQU, and STR	SPL		STR		
Three-Let	SCR		SQU		

Reading Horizons Discovery® Spelling Lesson 5 Sort and Spell 3 Sentences

Name	 Date	
INGILLE	 Duile	

Using the words in the Word Sort, fill in the blanks to complete the sentences below.

1. If you can run fast, you can					
2. Dad can fix the on that bag.					
3. Can a swim?					



Reading Horizons Discovery® Spelling Lesson 5 Sort and Spell 3 Word Sort Questions

Name =	Date
Using the wo	ds in the Word Sort, answer the questions below.
1. Write one	word from the sort that rhymes with <i>trap</i> .
2. Are there a	ny words in the sort that end with a r S-Blend?



