

# 1st Grade Packet

Another Sound for C and G

Name:	 	 	



Welcome to the *Reading Horizons Discovery*® Weekly Student Packet! In this packet, you'll find activities that students can do independently along with some activities that require the help of a fluent reader.

## **Guided Practice Activities**

These activities need to be completed with the help of a fluent reader.

## **Homework Pages**

Each Homework Page includes a concise overview of what was covered in that week of instruction. This information can serve as a review for the student and as a synopsis for anyone assisting in the home. This skill review was not designed to be reading practice for the student. Each square in the Tic-Tac-Toe design of the page includes instructions for the student. A fluent reader should be available to assist in reading these instructions if necessary.

## **Building Words Activities**

The student should cut out the accompanying letter cards. A fluent reader should read the Building Words Activity script aloud to the student while the student uses the cards to spell the words. The letter cards include both upper-and lowercase letters. Encourage the student to practice proper capitalization by only using the uppercase letters when necessary.

# **Independent Practice Activities**

These activities are designed to allow the student to complete them independently. In some cases, small portions of the activities below (like instructions) may require minimal involvement by a fluent reader.

### **Cloze Passages**

The student should use the words on the second page of the activity to fill in the blanks on the first page. The passages are designed to include only words that students have learned the necessary skills to read independently.

### **Building Words Transfer Cards**

The Building Words Transfer Card uses words from the Building Words Activity in sentences designed to help students practice reading skills.

## **Practice Pages**

Instructions at the top may need to be read to the student.

### **Sort and Spell Activities**

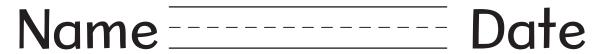
Happy Reading and Spelling!

Sort and Spell activities include three parts: the Word Sort, Fill-in-the-Blank Sentences, and Word Sort Questions. The Word Sort Questions are designed to challenge the student to think critically, so many of these questions will need to be read to the student. The other parts are designed for independent practice.

In the Word Sort, the words can be cut out and moved into the appropriate columns on the sort page. The student could also use the words in the bank as a reference and write the words into the correct columns. The student should use the words from the sort to complete the Fill-in-the-Blank sentences.

The Reading Horizons Team	
For more information, contact your teacher at	

# **Weekly Spelling Homework**



# (Form A) Spelling Lesson Week 20: Another Sound for C and G

**Spelling Skill:** The sound of /s can also be spelled with the letter c. When c is followed by the vowels e or i, the sound of c changes from /k to /s. The sound of /j can also be spelled with the letter g. When g is followed by the vowels e or i, the sound of g most often changes from /g to /j.

Example Word	<u>Word Bank</u> d Skill Words Most Common Word				
dănce *	dance pace twice	gel nice cage	ace space ice	new only little	
	sage rice	lace bridge	gem price	year work	

# **Spelling Tic Tac Toe**

Using words from the word bank above, complete at least 3 squares in a row. Show your work on the back of this page in the corresponding squares (e.g., if you choose to complete the activity in square 1, write your response in the grid on the back of this page in the square with the number 1). Return this page to your teacher.

Spell and prove one skill word from the word bank.	2. Write the two skill words from the word bank that follow Phonetic Skill 2 and end with an <i>e</i> .	3. Spell and prove one skill word from the word bank.
4. Write a skill word from the word bank, and draw a picture to illustrate the meaning of the word.	5. Spell and prove two skill words from the word bank.	6. Write three words from the word bank that rhyme.
7. Spell and prove one skill word from the word bank.	8. Write a sentence using one MCW from the word bank and one skill word from the word bank.	9. Spell and prove one skill word from the word bank.



1.	2.	3.
<b>1</b> .	2.	<b>5</b> .
4.	5.	6.
¬·	3.	0.
7.	8.	9.
<b>,</b> .	0.	3.

Building Words Review Activity for Spelling Lesson Week 20 Part 1 of 2, Another Sound for C

O	
O	(A)
H	
ш	
4	

# 3 9 0 (1)

# Building Words Review Activity for Spelling Lesson Week 20 Part 1 of 2, Another Sound for C

42 Sounds Cards (one of the following for each student):

# vowels e i

# consonants c g I I m n p r s t

### **Skill Review**

For skill information, see Grade 1 Instructor Cards for Spelling Lesson Week 20.

## **Building Words**

Let's practice spelling words using another sound for c, using the sound cards.

- 1. Say the word *ace*. What sound do you hear at the end of the word? (/s/) Correct. What is another spelling for /s/ besides the letter s? (c-e or Rainbow S) Correct. Spell the word ace. She is an ace at swimming.
- 2. Change the word *ace* to spell *race*. He won the bike *race*.
- 3. Add a letter to the word race to spell grace. They danced with strength and grace.
- 4. Change the word *grace* to spell *space*. There is plenty of *space* in this room.
- 5. Say the word *glance*. What sound do you hear at the end of the word? (/s/) Correct. What is another spelling for /s/, besides the letter s? (c-e or Rainbow S) Correct. Spell the word *glance*. People often *glance* at the painting when they walk by.
- 6. Change the Blend at the beginning of the word *glance* to spell *prance*. We watched the ponies *prance* around in a circle.
- 7. Use four letters to spell the word *mice*. She has four pet *mice*.
- 8. Change the word *mice* to spell *slice*. Would you like a *slice* of pie?
- 9. Say the word *cent*. What sound do you hear at the beginning of the word? (/s/) Correct. What is another spelling for /s/, besides the letter s? (*c-e* or Rainbow *S*) Correct. Spell the word *cent*. I need one more *cent* to buy this book.
- 10. Use four letters to spell the word *cell*. I put the *cell* phone in my bag.

### **Beat the Clock**

Ask students to use the sound cards from this lesson to form as many words as they can in a specific amount of time (1-5 minutes depending on the needs of your students and available time).

### **Bonus Activity**

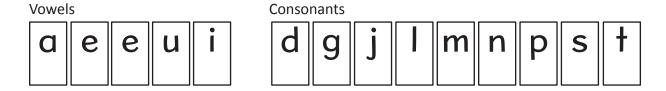
Have students write one sentence using words from the lesson.

## Transfer

Have students read the words and the sentence from Building Words Transfer Card Lesson Week 20 Part 1. Check for accuracy and automaticity.

# Building Words Review Activity for Spelling Lesson Week 20 Part 2 of 2, Another Sound for G

42 Sounds Cards (one of the following for each student):



### Skill Review

For skill information, see Grade 1 Instructor Cards for Spelling Lesson Week 20.

### **Building Words**

Let's practice spelling words using another sound for g, using the sound cards.

- 1. Say the word *age*. What sound do you hear at the end of the word? (/j/) Correct. What is another spelling for /j/ besides the letter j? (*g-e* or Rainbow J) Correct. Spell the word *age*. What is your *age*?
- 2. Change the word age to spell page. I like the drawing on this page of the book.
- 3. Change the word *page* to spell *stage*. They performed on the *stage*.
- 4. Say the word *edge*. What sound do you hear at the end of the word? (/j/) Correct. What is another spelling for /j/ besides the letter j? (g-e or Rainbow J) Correct. Remember, when a short vowel word comes right before a Rainbow J, add the letter d after the short vowel. Spell the word *edge*. The pen fell off the *edge* of the table.
- 5. Add a Blend to the word *edge* to spell *pledge*. We *pledge* to do our best.
- 6. Change the word pledge to spell plunge. The rocks will plunge into the sea.
- 7. Use five letters to spell the word *judge*. Who will *judge* the contest?
- 8. Say the word **gem**. What sound do you hear at the beginning of the word? (/j/) Correct. What is another spelling for /j/, besides the letter j? (g-e or Rainbow J) Correct. Use three letters to spell the word gem. The green gem sparkled.
- 9. Use four letters to spell the word *gent*. Gent is a short way to say "gentleman."
- 10. Use four letters to spell the word *gist*. To get the *gist* of something means to understand the main idea of something.

### **Beat the Clock**

Ask students to use the sound cards from this lesson to form as many words as they can in a specific amount of time (1-5 minutes depending on the needs of your students and available time).

### **Bonus Activity**

Have students write a sentence using words from the lesson.

### Transfer

Have students read the words and the sentence from Building Words Transfer Card Lesson Week 20 Part 2. Check for accuracy and automaticity.

Building Words Review Activity for Spelling Lesson Week 20 Part 2 of 2, Another Sound for G

O	
H	S
Ш	
Ш	<b></b>
4	

# 9 S O 3 D 3 (1)

# Reading Horizons Discovery® Spelling Lesson Week 20 Cloze Passage 1

Name Date
From <i>Reading Horizons Discovery® Little Book</i> "Prince Gene"
Prince Gene looked out at a ship in the water. Just then, his friend
Grace came by. "Why do you look so sad, Prince?" she asked.
"My dad is the king. But my wish is to work on a ship. I would give up all of
my just for a!" said Gene. "Well," said
"I can help you. I live on that ship. You can come help me and my dad from
time to time."



"That would be \_\_\_\_\_!" said Prince Gene. "Thank you!"



# Reading Horizons Discovery® Spelling Lesson Week 20 Cloze Passage 1 Another Sound for C and G

chance gems Gene

Grace huge nice Prince



# Building Words Transfer Card 1 of 2 Spelling Lesson Week 20

# Words:

glance cell space cent grace slice mice race prance ace

# Sentence:

The mice are in a race to the slice of spice cake.

# Building Words Transfer Card 2 of 2 Spelling Lesson Week 20

# Words:

pledge gist edge gent stage gem judge bage plunge age

Sentence:

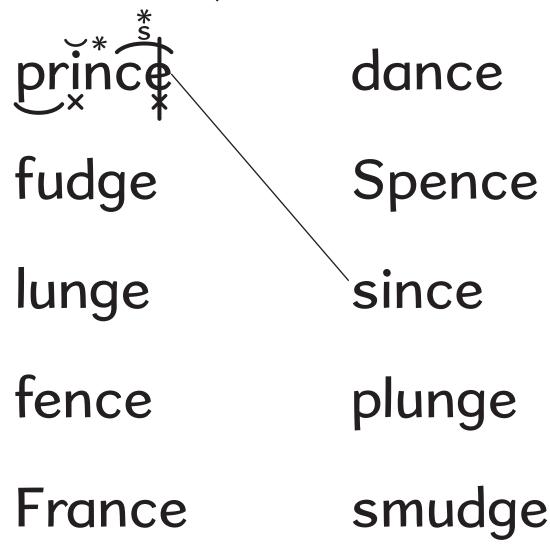
The judge sat by the edge of the stage.



If <u>two</u> consonants come between silent e and the first vowel, those consonants act as guardians and keep the first vowel short.

# Lesson 47: Another Sound for C and G

Prove and read these words. Each word has a rainbow and a silent e, with two guardian consonants in between the vowels. Then draw a line between words that rhyme. The first word has been done for you.





# Copyright © 2018 by Reading Horizons

# Reading Horizons Discovery $^{\otimes}$ Spelling Lesson Week 20 Sort and Spell 1

1d <i>G</i>	Rainbow G				
C and G	Rainbow C				




Reading Horizons Discovery® Spelling Lesson Week 20 Sort and Spell 1

Y
Ø
$\mathbf{\Omega}$
0
5
O
⋜

cell	edge	gent	glance	ice	page	race	
bridge	cite	France	gem	huge	mice	place	stage





# Reading Horizons Discovery® Spelling Lesson Week 20 Sort and Spell 1 Sentences

Name	 Date
Nulle	 Duie

# Using the words in the Word Sort, fill in the blanks to complete the sentences below.

1. Have you been to?
2. The fox sat on the of the cliff.
3. Let's cross over the
4. That is a slice of cake!
5. Lem can win the



# Reading Horizons Discovery® Spelling Lesson Week 20 Sort and Spell 1 Word Sort Questions

	 _
Name	 Date
	<b>D</b> uic

Using the words in the Word Sort, answer the questions below.

1. Which vowels follow the letter c in this sort?
2. Which vowel follows the letter <i>g</i> in this sort?
3. What is the sound of <i>c</i> in the words from this sort?
4. What is the sound of $g$ in the words from this sort?  ————

